


FLEXWELL® Safety Pipe

Pipe systems for installations Technical details



FLEXWELL® Safety Pipe

Notes





FLEXWELL® Safety Pipe

Contents

FSR 4.0	Contents	FSR 4.223	Connecting fitting GRAPA with external thread, PN 10, compression joint, joining method: outer
FSR 4.1 FSR 4.100	System description System description FLEXWELL® Safety Pipe	FSR 4.224	pipe hard soldering Connecting fitting GRAPA with collar and split loose flange, PN 10, compression joint, joining
FSR 4.105	System description FLEXWELL® Safety Pipe – Leak monitoring	FSR 4.230	method: outer pipe hard soldering Connecting fitting GRAPA with welded end, PN 25, compression joint/screw joint
FSR 4.110	Product overview – Piping/Connecting fittings TIG welding	FSR 4.231 FSR 4.232	Connecting fitting GRAPA with external thread, PN 25, compression joint/screw joint Connecting fitting GRAPA with collar and split
FSR 4.111	Product overview – Connecting fittings GRAPA graphite compression joint		loose flange, PN 25, compression joint/screw joint
FSR 4.112 FSR 4.113 FSR 4.114	Product overview – Through-connections Product overview – Elbows, T-pieces Product overview – FLEXWELL® Safety Pipe FSR 200/262: Piping/Connecting fittings	FSR 4.240	Connecting fitting FSR 200/262 with welded end, DN 150, PN 25, joining method: TIG welding
	TIG Welding	FSR 4.4 FSR 4.401	Moulded fittings Monitorable through-connection with
FSR 4.13 FSR 4.130	Piping FLEXWELL® Safety Pipe with stainless steel	F3n 4.401	flanged connection, PN 25, joining method: TIG welding/hard soldering
50D 4404	smooth-bore inner pipe, stainless steel outer pipe and PE casing	FSR 4.403	Integrated through-connection with smooth-bore inner and outer pipe, PN 25, joining method:
FSR 4.131	FLEXWELL® Safety Pipe with stainless steel inner pipe, stainless steel outer pipe and PE casing	FSR 4.404	TIG welding/hard soldering Integrated through-connection, PN 25, joining method: TIG welding/hard soldering
FSR 4.140	FLEXWELL® Safety Pipe FSR 200/262 with stainless steel inner pipe, stainless steel	FSR 4.405	Integrated through-connection GRAPA, PN 25, compression joint/screwed joint
	armouring, stainless steel outer pipe, bitumen and PE casing	FSR 4.440	Integrated through-connection FSR 200/262 with welded end, DN 150, PN 25, joining method: TIG welding
FSR 4.2 FSR 4.202	Anschlussverbindungen Connecting fitting FSR 13/25 GRAPA, PN 25, inner pipe: compression-type screwed joint,	FSR 4.441	Integrated through-connection FSR 200/262 with welded end, DN 150, PN 25, joining method: TIG welding
FSR 4.211	outer pipe: graphite compression joint Connecting fitting with collar and split loose flange, PN 25, joining method: TIG welding/		monitoring space separated, with connector to measuring branch and test valve
FSR 4.216	hard soldering Connecting fitting monitorable with collar	FSR 4.410	Monitorable elbow with flanged connection, PN 25, with monitorable sealing surface,
	and split loose flange with monitorable sealing surface (Part 1), PN 25, joining method: TIG welding/hard soldering	FSR 4.413	complete assembly Integrated elbow, PN 25, joining method: TIG welding/hard soldering
FSR 4.217	Connecting fitting monitorable with collar and split loose flange with monitorable sealing surface (Part 2), PN 25, joining method: TIG welding/hard soldering	FSR 4.420	Monitorable T-piece with flanged connection, PN 25, with monitorable sealing surface, complete assembly
FSR 4.221	Connecting fitting with screw connection, PN 25, joining method: TIG welding/hard soldering	FSR 4.433	Integrated T-piece, PN 25, joining method: TIG welding/hard soldering
FSR 4.222	Connecting fitting GRAPA with welded end, PN 10, compression joint, joining method: outer pipe hard soldering		



FLEXWELL® Safety Pipe

System description

Construction and function

The FLEXWELL® Safety Pipe is a:

DIBt Approval Number:

- double-walled, monitorable, flexible and factory produced pipe system with all necessary quality tests
- approved for the transport of water-hazardous, flammable or otherwise dangerous fluids
- recognized and approved leak detection system
 Dimensions: DN 12 DN 150
 Pressure range: 25 bar, PN 25
 Temperature range: -10 °C and +50 °C

Leak monitoring

The surveillance space between the inner and outer pipe enables permanent leak monitoring using approved leak detection devices operating either on the positive pressure or vacuum principle. The use of these systems is compliant with the highest European safety standards. The system is constructed with safety in mind and will detect any leak above or below the fluid level within a double-walled protective system.

Z - 38.4 - 253

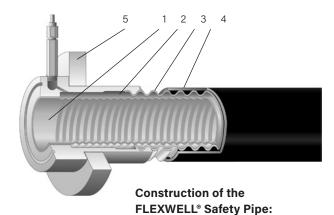
Legal basis

Many laws, standards and regulations determine the requirements for leak detection systems and their use. Here are just a few of the principal ones:

- European Standardisation of Leak Detection Systems (DIN EN 13160, DGRL 97/23/EG)
- Environmental legislation and requirements for water safety (DIN EN 13480, WHG § 62)
- Fulfillment the requirements for fire and explosion prevention for hydrological engineering and construction of buildings (TRbF 50, MLAR)



Quality, process, pressure and material tests are carried out as part of the approval procedure by external technical inspection agencies as well as our internal quality assurance department



- 1 corrugated inner pipe (1.4404/1.4571)
- 2 surveillance space
- 3 corrugated outer pipe (1.4301)
- 4 Corrosion proofing (PE casing)
- 5 Connecting fitting

Laying and installation

- fast, simple laying in continuous lengths directly from drum/ coil into trench or in building
- underground and above ground
- changes of direction are compensated by the flexible pipe system
- acceptance test after completion of laying and installation by means of a function test of the leak monitoring system.
- All connecting fittings and double-walled flanged moulded fittings are mounted either on the surface or in manholes and canal ducts
- All non-detachable double-walled moulded fittings (integrated elements) in a pipe can also be laid underground
- laying and installation is done only by trained and accredited specialist firms (acc. to WHG or VAUwS)
- optional technical support by BRUGG intallation and service staff

The Advantages of the system

- double-walled, monitorable, flexible pipe system
- delivery in lengths up to 1000 $\rm m$
- short construction periods, fast laying
- flameless (non-weld) connecting fitting
- no moulded fittings/welded connections along the pipe route
- optionally, BRUGG can provide the entire range of installation and support services
- approved system Z 38.4 253
- for highly aggressive substances other materials can be applied on a project basis (e.g.1.4539)



FSR **4.105** Technical details

FLEXWELL® Safety Pipe

System description

Leak monitoring

The FLEXWELL® Safety Pipe is permanently monitored using pneumatic leak detection devices/leak detectors. These regulate the monitoring pressure in the surveillance space and register any changes of pressure which may occur.

The surveillance space prevents the uncontrolled escape of the transport medium into the environment in the event of a leakage. The surveillance space must be constructed in such a way that the proper functioning and operating safety of the leak detection system is ensured under all operating conditions.

In the case of a leakage the alarm is given by acoustic and optical signals.

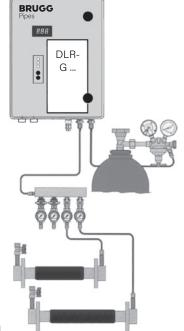
Definition of a leak detection system

A "leak detection system" according to currently valid regulations is a device which is capable of warning automatically of leaks in the walls of double-walled piping transporting water-hazardous (flammable and non-flammable) fluids under all operating conditions. All equipment necessary for the detection of leaks is included under the term leak detection system/ leak detector.

The main components are:

- the leak detector(LAZ)/leak detection device
- the surveillance space (ÜR)
- the connection to the leak detector ÜR LAZ
- the double-walled piping
- a leak detection medium

The use of these systems is compliant with the highest European safety standards (Class I). Systems of this Class will detect any leak above or below the fluid level within a double-walled protective system. They are constructed with safety in mind and ensure that no fluid can escape into the environment.



Leak detector (LAZ)/leak detection device

A distinction is made between two types of differential pressure leak detection device for leak monitoring to detect and report leaks in surveillance spaces of double-walled piping either the vacuum principle or the positive pressure principle with an inert gas.

Approval/suitability

All leak monitoring systems must comply with the established construction and testing principles. This means that all the conditions must be considered which might influence the function and operating safety of the system. Consequently the conditions for operation are tested by the competent authorities and clearly defined and stipulated in the approvals issued by them.

FLEXWELL® Safety Pipe with leak monitoring is an approved leak detection system.

Advantages of the system

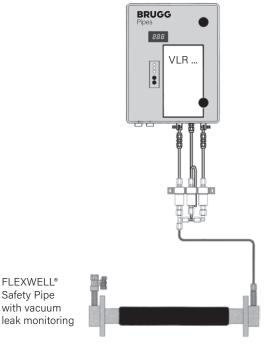
The use of double-walled FLEXWELL® Safety Pipe with leak monitoring has, besides offering excellent operational safety, significant economic advantages:

- the entire system can be simply checked at any time without any downtime in operations
- requirements such as e.g. pressure or volume measurements, pressure tests or inspection of the route can be eliminated

FLEXWELL®

Safety Pipe

with vacuum



FLEXWELL® Safety Pipe with positive pressure leak monitoring



FLEXWELL® Safety Pipe

Product overview

Piping/Connecting fittings TIG welding

Version	Type FSR	Nominal bore/ Connector DN/DN	Pressure PN	Connector Type of joint inner/outer	Material No.	Work- sheet
Pipe	FSR 13/ 25	12	25	smooth-bore inner pipe corrugated outer pipe	1.4404 1.4301	FSR 4.130
Pipe	FSR 30/ 48 FSR 39/ 60 FSR 48/ 71 FSR 60/ 83 FSR 75/107 FSR 98/134 FSR 127/175	25 32 40 50 65 80 100	25	corrugated inner pipe corrugated outer pipe	1.4404 1.4301	FSR 4.131
Connecting fitting	FSR 30/ 48 FSR 39/ 60 FSR 48/ 71 FSR 60/ 83 FSR 75/107 FSR 98/134 FSR 127/175	25/ 25 32/ 32 40/ 40 50/ 50 65/ 65 80/ 80 100/125	25	collar with split loose flange TIG welding/hard soldering	collar 1.4404	FSR 4.211
Connecting fitting	FSR 30/ 48 FSR 39/ 60 FSR 48/ 71 FSR 60/ 83	25/ 40 / 1 ½" 32/ 50 / 2" 40/ 65 / 2 ½" 50/ 65 / 2 ½"	25	external R thread TIG welding/hard soldering	socket with thread 1.4404	FSR 4.221
Connecting fitting	FSR 30/ 48 FSR 39/ 60 FSR 48/ 71 FSR 60/ 83 FSR 75/107 FSR 98/134 FSR 127/175	25/ 40 32/ 50 40/ 65 50/ 65 65/100 80/100 100/150	25	collar with split loose flange and monitorable sealing surface with O-rings (Part 1) TIG welding/hard soldering	collar 1.4404	FSR 4.216
Connecting fitting	FSR 30/ 48 FSR 39/ 60 FSR 48/ 71 FSR 60/ 83 FSR 75/107 FSR 98/134 FSR 127/175	25/ 40 32/ 50 40/ 65 50/ 65 65/100 80/100 100/150	25	collar with split loose flange and monitorable sealing surface with O-rings (Part 2) TIG welding/hard soldering	collar 1.4404	FSR 4.217

FLEXWELL® Safety Pipe

Product overview

Connecting fittings GRAPA graphite compression joint

Version	Type FSR	•	Nominal bore/ Connector DN/DN	Pressure PN	Connector Type of joint inner/outer	Material No.	Work- sheet	
Connecting fitting	FSR	13/ 25	12/12	25	pipe end 15 x 1	1.4404	FSR 4.202	
					compression-type			
					screwed joint/			
	FCD	20/ 40	05/05	1.0	graphite screwed joint	1	FCD 4 000	
Connecting fitting	FSR		25/25	10	welded end	in contact	FSR 4.222	
	FSR	39/ 60	32/32		graphite seal/hard soldering	with medium		
	FSR	48/ 71	40/40			1.4404		
			50/50			outer		
		75/107	65/65			1.4301		
Connecting fitting	FSR FSR	98/134 30/ 48	80/80 25/25 / 1"	10	external thread	in contact	FSR 4.223	
Connecting fitting	FSR		32/32 / 1 1/4"	10		with medium	F3N 4.223	
		48/ 71	40/40 / 1 ½"		graphite seal/hard soldering	1.4404		
	FSR		50/50 / 2"			outer		
		75/107	65/65 / 2 ½"			1.4301		
	FSR		80/80 / 3"			1,4301		
Connecting fitting	FSR	30/ 48	25/25	10	collar with split loose flange	in contact	FSR 4.224	
Connecting fitting		39/ 60	32/32	10	graphite seal/hard soldering	with medium	1 311 4.224	
	FSR	48/ 71	40/40		graprinte sear/mara soldering	1.4404		
		60/ 83	50/50			outer		
		75/107	65/65			1.4301		
		98/134	80/80			111001		
Connecting fitting	FSR	30/ 48	25/25	25	welded end	in contact	FSR 4.230	
	FSR	39/ 60	32/32		graphite seal/	with medium		
	FSR		40/40		shaped ring screw joint	1,4404		
		60/ 83	50/50			outer		
						1.4301		
Connecting fitting	FSR	30/ 48	25/25 / 1"	25	external thread	in contact	FSR 4.231	
	FSR	39/ 60	32/32 / 1 1/4"		graphite seal/	with medium		
	FSR	48/ 71	40/40 / 1 ½"		shaped ring screw joint	1.4404		
	FSR	60/ 83	50/50 / 2"			outer		
						1.4301		
Connecting fitting	FSR	30/ 48	25/25	25	collar with split loose flange	in contact	FSR 4.232	
	FSR	39/ 60	32/32		graphite seal/	with medium		
	FSR	48/ 71	40/40		shaped ring screw joint	1.4404		
MANAGE	FSR	60/ 83	50/50			outer		
						1.4301		



FLEXWELL® Safety Pipe

Product overview

Through-connections

Version	Туре	Nominal bore/	Pressure	Connector	Material	Work-
	FSR	DN	PN	Type of joint inner/outer	No.	sheet
Through-connection	FSR 30/ 48	25/ 40	25	TIG welding/hard soldering	collar	FSR 4.401
	FSR 39/ 60	32/ 50			1.4404	
	FSR 48/ 71	40/ 65				
	FSR 60/ 83	50/ 65				
	FSR 75/107	65/100				
4	FSR 98/134	80/100				
	FSR 127/175	100/175				
Through-connection	FSR 13/ 25	12	25	TIG welding/hard soldering	in contact	FSR 4.403
tono					medium	
					1.4404	
					outer	
					1.4301	
Through-connection	FSR 30/ 48	25	25	TIG welding/hard soldering	in contact	FSR 4.404
	FSR 39/ 60	32			medium	
	FSR 48/ 71	40			1.4404	
	FSR 60/83	50			outer	
	FSR 75/107	75			1.4301	
	FSR 98/134	80				
	FSR 127/175	100				
Through-connection	FSR 30/ 48	25	25	graphite seal/	in contact	FSR 4.405
	FSR 39/ 60	32		shaped ring-screw joint	with medium	
/////	FSR 48/ 71	40			1.4404	
	FSR 60/ 83	50			outer	
					1.4301	



FLEXWELL® Safety Pipe

Product overview

Elbows, T-pieces

Version	Туре	Nominal bore/	Pressure		Material	Work-
	FSR	Connector		Type of joint inner/outer	No.	sheet
		DN/DN	PN			
Elbow	FSR 30/ 48	25/ 40	25	complete assembly	inner/	FSR 4.410
	FSR 39/ 60	32/ 50			sealing	
	FSR 48/ 71	40/ 65			surface	
	FSR 60/83	50/ 65			1.4404	
	FSR 75/107	65/100			outer	
	FSR 98/134	80/100			1.4301	
	FSR 127/175	100/150				
Elbow	FSR 30/ 48	25	25	TIG welding/hard soldering	in contact	FSR 4.413
LIBOW	FSR 39/ 60	32	20	Tra welaling/flara soldering	with medium	10114.410
1111MAA11_88M	FSR 48/ 71	40			1.4404	
	FSR 60/ 83	50			outer	
	FSR 75/107	65			1.4301	
	FSR 98/134	80			111001	
	FSR 127/175	100				
T-piece	FSR 30/ 48	25/ 40	25	complete assembly	inner/	FSR 4.420
T-piece	FSR 30/ 48 FSR 39/ 60	25/ 40 32/ 50	25	complete assembly		FSR 4.420
T-piece	FSR 39/ 60	32/ 50	25	complete assembly	inner/ sealing surface	FSR 4.420
T-piece	FSR 39/ 60 FSR 48/ 71	32/ 50 40/ 65	25	complete assembly	sealing	FSR 4.420
T-piece	FSR 39/ 60 FSR 48/ 71 FSR 60/ 83	32/ 50 40/ 65 50/ 65	25	complete assembly	sealing surface	FSR 4.420
T-piece	FSR 39/ 60 FSR 48/ 71	32/ 50 40/ 65	25	complete assembly	sealing surface 1.4404	FSR 4.420
T-piece T-piece	FSR 39/ 60 FSR 48/ 71 FSR 60/ 83 FSR 75/107	32/ 50 40/ 65 50/ 65 65/100	25	complete assembly	sealing surface 1.4404 outer	FSR 4.420
T-piece T-piece	FSR 39/ 60 FSR 48/ 71 FSR 60/ 83 FSR 75/107 FSR 98/134	32/ 50 40/ 65 50/ 65 65/100 80/100	25	complete assembly TIG welding/hard soldering	sealing surface 1.4404 outer	FSR 4.420
	FSR 39/ 60 FSR 48/ 71 FSR 60/ 83 FSR 75/107 FSR 98/134 FSR 127/175	32/ 50 40/ 65 50/ 65 65/100 80/100 100/150			sealing surface 1.4404 outer 1.4301	
	FSR 39/ 60 FSR 48/ 71 FSR 60/ 83 FSR 75/107 FSR 98/134 FSR 127/175	32/ 50 40/ 65 50/ 65 65/100 80/100 100/150			sealing surface 1.4404 outer 1.4301	
	FSR 39/ 60 FSR 48/ 71 FSR 60/ 83 FSR 75/107 FSR 98/134 FSR 127/175	32/ 50 40/ 65 50/ 65 65/100 80/100 100/150			sealing surface 1.4404 outer 1.4301 in contact with medium	
	FSR 39/ 60 FSR 48/ 71 FSR 60/ 83 FSR 75/107 FSR 98/134 FSR 127/175 FSR 30/ 48 FSR 39/ 60 FSR 48/ 71	32/ 50 40/ 65 50/ 65 65/100 80/100 100/150 25 32 40			sealing surface 1.4404 outer 1.4301 in contact with medium 1.4404	
	FSR 39/ 60 FSR 48/ 71 FSR 60/ 83 FSR 75/107 FSR 98/134 FSR 127/175 FSR 30/ 48 FSR 39/ 60 FSR 48/ 71 FSR 60/ 83	32/ 50 40/ 65 50/ 65 65/100 80/100 100/150 25 32 40 50			in contact with medium 1.4404 outer	



FLEXWELL® Safety Pipe

Product overview

Piping/Connecting fittings TIG welding

Version	Туре	Nominal bore/	Pressure	Connector	Material	Work-	
	FSR	Connector		Type of joint inner/outer	No.	sheet	
		DN/DN	PN				
Pipe	FSR 200/262	150	max. 25	corrugated inner pipe	1.4404	FSR 4.140	
				corrugated outer pipe	1.4301		
Connecting fitting	FSR 200/262	150	max. 25	168.3 x 4.4	1.4404	FSR 4.240	
					1.4301		
Through-connection	FSR 200/262	150	max. 25	TIG welding	1.4404	FSR 4.440	
					1.4301		
Through-connection	FSR 200/262	150	max. 25	TIG welding	1.4404	FSR 4.441	
separated monitoring space					1.4301		

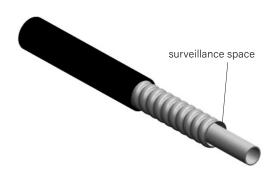
FLEXWELL® Safety Pipe

FLEXWELL® Safety Pipe

with stainless steel smooth-bore inner pipe, stainless steel outer pipe and PE casing

FLEXWELL® Safety Pipe Type FSR 13/25





* inner pipe: Material No. 1.4404/1.4571

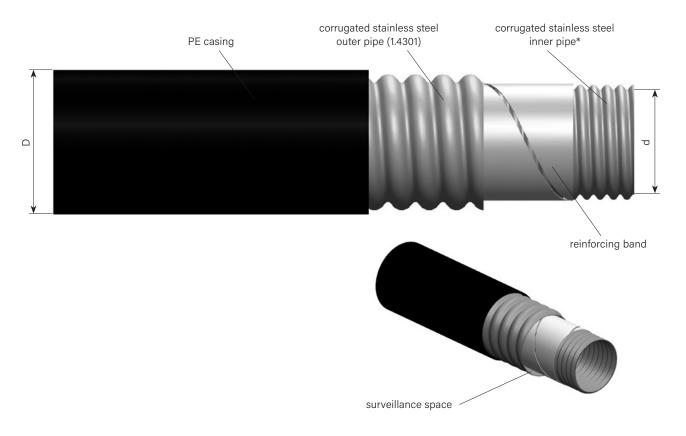
Type ID/OD	DN	PN	d	D	PE WT	Volume inner pipe	Volume inner pipe surveillance space		Bending radius	Article No.
			mm	mm	mm	l/m	l/m	kg/m	cm	
FSR 13/25	12	25	13	25	1.8	0.13	0.12	0.52	30	1015299

FLEXWELL® Safety Pipe

FLEXWELL® Safety Pipe

with stainless steel inner pipe, stainless steel outer pipe and PE casing

FLEXWELL® Safety Pipe Type FSR 30/48 - FSR 127/175



* inner pipe: Material No. 1.4404/1.4571


- Inner piper i	natoriar i	101 11-1-1	7-1, 11-107	<u> </u>						
Type ID/OD	DN	PN	d	D	PE	Volume		Weight	Bending	Article No.
					WT	inner pipe	surveillance		radius	
							space			
			mm	mm	mm	I/m	l/m	kg/m	cm	
FSR 30/ 48	25	25	30	48	1.8	8.0	0.38	1.4	50	1015304
FSR 39/ 60	32	25	39	60	1.8	1.3	0.41	2.0	60	1015306
FSR 48/ 71	40	25	48	71	2.0	2.0	0.65	2.9	60	1015302
FSR 60/ 83	50	25	60	83	2.2	3.0	0.73	3.8	70	1015309
FSR 75/107	65	25	75	107	3.0	5.1	1.30	6.2	90	1015311
FSR 98/134	80	25	98	134	3.5	8.4	1.45	9.0	120	1015297
FSR 127/175	100	25	127	175	4.0	14.0	4.00	18.1	150	1015296

FLEXWELL® Safety Pipe

FLEXWELL® Safety Pipe

with stainless steel inner pipe, stainless steel armouring, stainless steel outer pipe, bitumen and PE casing – on request

FLEXWELL® Safety Pipe Type FSR 200/262



* inner pipe: Material No. 1.4404/1.4571

Type ID/OD	DN	PN	d	D	PE WT	Volume inner pipe	surveillance space	Weight	Bending radius	Article No.
			mm	mm	mm	I/m	l/m	kg/m	cm	
FSR 200/262	150	25	197.5	264	5.0	33.5	9.5	29	400	1066347

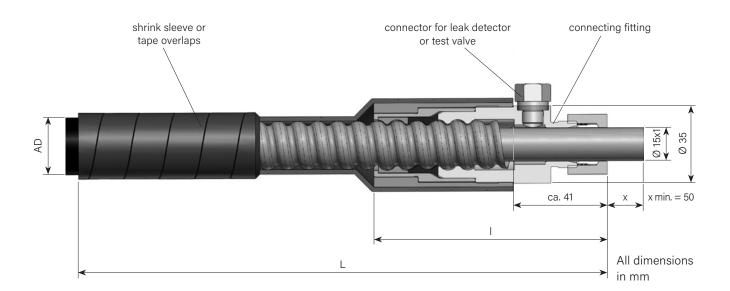


FLEXWELL® Safety Pipe

Connecting fitting FSR 13/25 GRAPA

Inner pipe: compression-type screwed joint; outer pipe: graphite compression joint

Connector: pipe 15 x 1 Pressure stage PN 25



Materials:

Sealing ring:

Connecting fitting: Sliding collar:

stainless steel

Material No. 1.4571/1.4404 brass, not in contact with medium

graphite

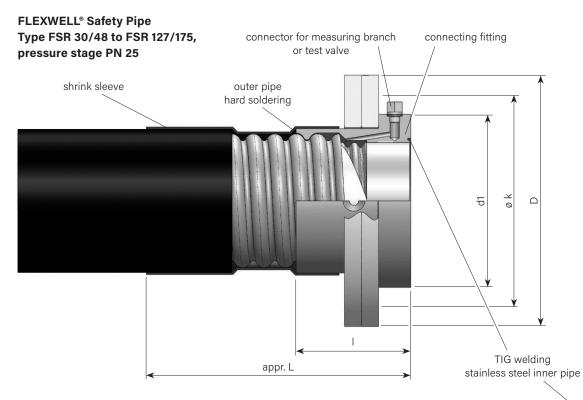
Туре	ID/OD	DN	I	L appr.	х	Article No.
			mm	mm	mm	
AV-FSF	R 13/25	12	105	246	100	1015613



FLEXWELL® Safety Pipe

Connecting fitting with collar and split loose flange

Joining method: TIG welding/hard soldering



Version:

Collar and split loose flange according to DIN EN 1092-1

Material:

Threaded socket made of material no. 1.4404/1.4571 flange made of material P265GH/P250GH, hot-galvanised

Installation instruction for split loose flange:

The splitting of the loose flange needs to be installed staggered 90° in reverse order.

Туре	ID/OD	DN	d1	Flang	je acc.	to DIN	EN 1092-1		I	L	Article No.	Article No.
				DN	D	ø k	screws*			appr.	split loose flange	split loose flange
			mm		mm	mm		pcs.	mm	mm	galvanised steel	stainless steel 1.4404
AV-FSR	30/ 48	25	68	25	115	85	M12 x 100	4	85	223	1015619	1015620
AV-FSR	39/ 60	32	78	32	140	100	M16 x 100	4	85	222	1015639	1015640
AV-FSR	48/ 71	40	88	40	150	110	M16 x 110	4	82	216	1015616	1015617
AV-FSR	60/ 83	50	102	50	165	125	M16 x 110	4	90	242	1015663	1015664
AV-FSR	75/107**	65	122	65	185	145	M16 x 120	8	140	300	1015687	1015688
AV-FSR	98/134**	80	138	80	200	160	M16 x 120	8	153	307	1015723	1015724
AV-FSR	127/175	100	190	125	270	220	M24 x 130	8	125	284	1015731	1015732

^{*} Screw length is given for the connector to a welding-neck flange acc. to DIN EN 1092-1. Screws and nuts are not included in the delivery volume.



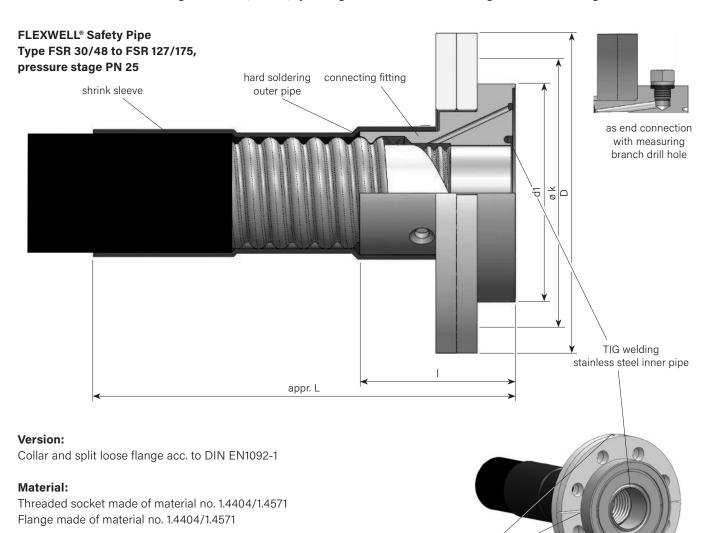


^{**} Construction AV-FSR 75/107 and FSR-AV 98/134:

FLEXWELL® Safety Pipe

Connecting fitting monitorable with collar and split loose flange

with monitorable sealing surface (Part 1), joining method: TIG welding/hard soldering



Installation instruction for split loose flange:

The splitting of the loose flange needs to be installed staggered 90° in reverse order.

Туре	ID/OD	DN	d1	Flan	ge acc.	to DIN	I EN 1092-1		I	L	Article No.
				DN	D	ø k	screws*			appr.	without measuring branch split loose flange
			mm		mm	mm		pcs.	mm	mm	stainless steel 1.4404
AV-FSR	30/ 48	25	91	40	150	110	M16 x 80	4	85	222.5	1015893
AV-FSR	39/ 60	32	105	50	165	125	M16 x 90	4	85	222.5	1015911
AV-FSR	48/ 71	40	126	65	185	145	M16 x 90	8	90	242.5	1015928
AV-FSR	60/ 83	50	126	65	185	145	M16 x 90	8	90	242.5	1015952
AV-FSR	75/107	65	166	100	235	190	M20 x 110	8	132	277.5	1015966
AV-FSR	98/134	80	166	100	235	190	M20 x 110	8	136	295.5	1015983
AV-FSR	127/175	100	223	150	300	250	M24 x 120	8	140	299.0	1015999

Threaded socket can be delivered with or without measuring branch drill hole (Article No. for drill hole 1015565)

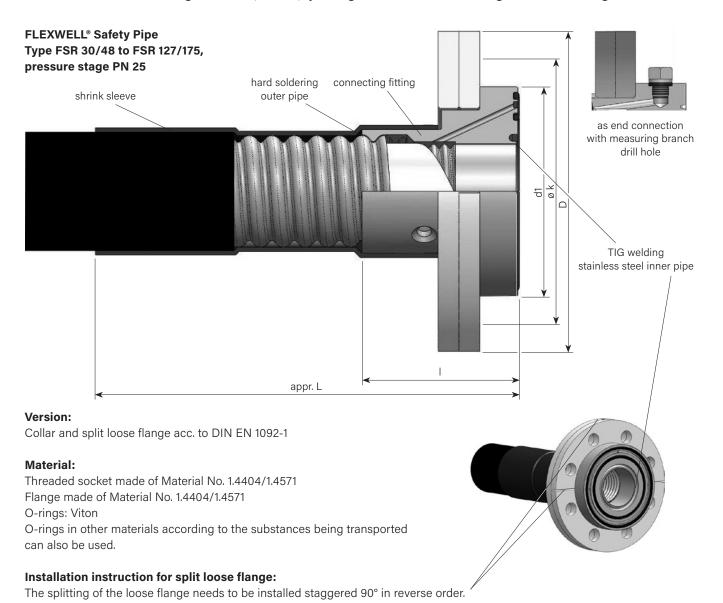


^{*} Screw length is given for the connector to a welding-neck flange acc. to DIN EN 1092-1. Screws and nuts are not included in the delivery volume.

FLEXWELL® Safety Pipe

Connecting fitting monitorable with collar and split loose flange

with monitorable sealing surface (Part 2), joining method: TIG welding/hard soldering



Туре	ID/OD	DN	d1	Flanç	ge acc.	to DIN	N EN 1092-1		ı	L	Article No. without measuring	Article No.	
				DN	D	ø k	screws*			appr.	branch, split loose flange	O-rings	O-rings
			mm		mm	mm		pcs.	mm	mm	stainless steel 1.4404	Viton	PTFE
AV-FSR	30/ 48	25	87	40	150	110	M16 x 80	4	85	223	1015894	1016003	1016008
AV-FSR	39/ 60	32	101	50	165	125	M16 x 90	4	85	222	1058317	1016004	1016009
AV-FSR	48/ 71	40	121	65	185	145	M16 x 90	8	90	244	1015929	1016005	1016010
AV-FSR	60/ 83	50	121	65	185	145	M16 x 90	8	90	242	1015953	1016005	1016010
AV-FSR	75/107	65	162	100	235	190	M20 x 110	8	132	279	1015967	1016007	1016012
AV-FSR	98/134	80	162	100	235	190	M20 x 110	8	136	276	1015984	1016007	1016012
AV-FSR	127/175	100	217	150	300	250	M24 x 120	8	140	350	1016000	1016006	1016011

Threaded socket can be delivered with or without measuring branch drill hole (Article No. for drill hole 1015565)



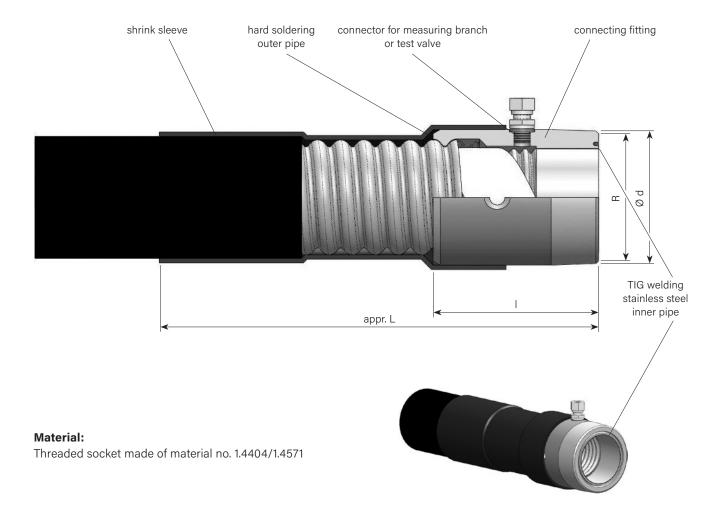
^{*} Screw length is given for the connector to a welding-neck flange acc. to DIN EN 1092-1. Screws and nuts are not included in the delivery volume.

FLEXWELL® Safety Pipe

Connecting fitting with screw connection

Joining method: TIG welding/hard soldering

FLEXWELL® Safety Pipe Type FSR 30/48 to FSR 60/83, pressure stage PN 25 $\,$



D DN	Connector	Connector	d	I	L	Article No.
	Whitworth	DN			appr.	
	pipe threa	d	mm	mm	mm	1.4404
3 25	R 1 ½"	40	52.0	93	231	1015637
32	R 2"	50	63.5	100	232	1015656
40	R 2 ½"	65	76.1	93	247	1015679
3 50	R 2 ½"	65	85.0	110	262	1015707
	3 25 0 32 1 40	Whitworth pipe threa 3 25 R 1 ½" 0 32 R 2" 1 40 R 2 ½"	Whitworth pipe thread DN 3 25 R 1 ½" 40 0 32 R 2" 50 1 40 R 2 ½" 65	Whitworth pipe thread DN mm 3 25 R 1 ½" 40 52.0 3 32 R 2" 50 63.5 4 40 R 2 ½" 65 76.1	Whitworth pipe thread DN pipe thread mm mm 3 25 R 1 ½" 40 52.0 93 0 32 R 2" 50 63.5 100 1 40 R 2 ½" 65 76.1 93	Whitworth pipe thread DN pipe thread mm mm mm 3 25 R 1 ½" 40 52.0 93 231 0 32 R 2" 50 63.5 100 232 1 40 R 2 ½" 65 76.1 93 247

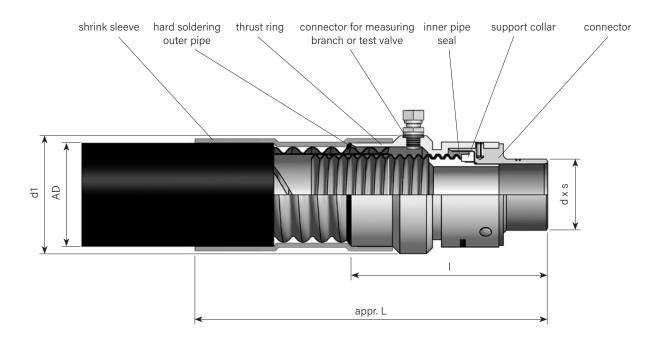


FLEXWELL® Safety Pipe

Connecting fitting GRAPA with welded end

Compression joint, joining method: outer pipe hard soldering

FLEXWELL® Safety Pipe Type FSR 30/48 to FSR 60/83 with compression-type graphite seal inner pipe and hard soldering outer pipe, pressure stage PN 10



Materials:

Connector, support collar: Material No. 1.4404 Thrust ring: Material No. 1.4301

Inner pipe seal: graphite
Outer pipe hard soldering: silver solder



Type ID/OD	DN	OD	d x s	d1	I	appr. L	Article No.
		mm	mm	mm	mm	mm	
AV-FSR 30/ 48	25	46	33.7 x 2.6	60	117	290	1015623
AV-FSR 39/ 60	32	57	42.4 x 2.6	70	115	285	1015644
AV-FSR 48/ 71	40	69	48.3 x 2.6	80	128	305	1015668
AV-FSR 60/ 83	50	81	60.3 x 2.9	90	147	310	1015695
AV-FSR 75/107	65	107	76.1 x 2.9	120	178	345	1015689
AV-FSR 98/134	80	132	88.9 x 3.2	140	240	400	1015725

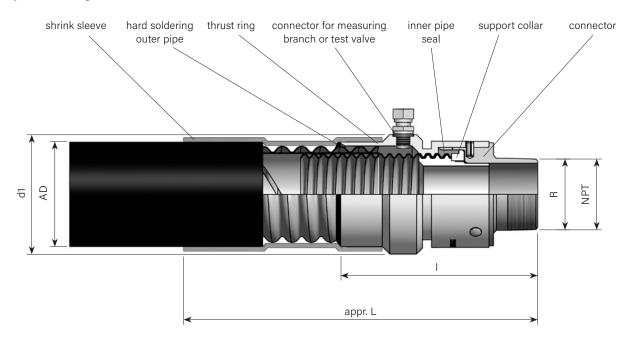


FLEXWELL® Safety Pipe

Connecting fitting GRAPA with external thread

Compression joint, joining method: outer pipe hard soldering

FLEXWELL® Safety Pipe Type FSR 30/48 to FSR 60/83 with compression-type graphite seal inner pipe and hard soldering outer pipe, pressure stage PN 10



Materials:

Connector, support collar: Material No. 1.4404 Thrust ring: Material No. 1.4301

Inner pipe seal: graphite
Outer pipe hard soldering: silver solder



Type ID/OD	DN	OD	Connector	Connector	d1	I	L	Article No.	Article No.
			R-thread	NPT-thread			appr.	R-thread	NPT-thread
		mm			mm	mm	mm		
AV FSR 30/ 48	25	46	R 1"	1" - 11.5	60	117	280	1015624	1015625
AV FSR 39/ 60	32	57	R 1 1/4"	1 ¼" - 11.5	70	115	275	1015645	1015646
AV FSR 48/ 71	40	69	R 1 ½"	1 ½" - 11.5	80	128	290	1015669	1015670
AV FSR 60/ 83	50	81	R 2"	2" - 11.5	90	147	295	1015696	1015697
AV FSR 75/107	65	107	R 2 ½"	2 ½" - 8	120	178	327	1015690	1015691
AV FSR 98/134	80	132	R 3"	3" - 8	140	201	342	1015726	1015727



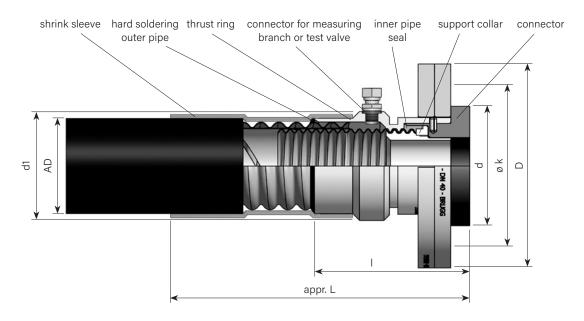
FSR 4.224 Technical details

FLEXWELL® Safety Pipe

Connecting fitting GRAPA with collar and split loose flange

Compression joint, joining method: outer pipe hard soldering

FLEXWELL® Safety Pipe with compression-type graphite seal inner pipe and hard soldering outer pipe, pressure stage PN 10



Version:

Collar and split loose flange acc. to DIN EN 1092-1

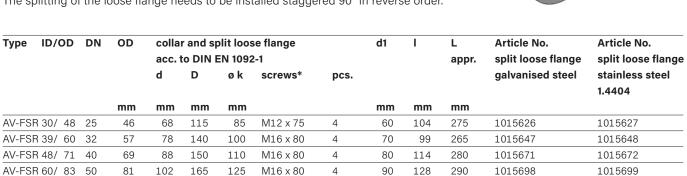
Materials:

Connector, support collar: Material No. 1.4404 Thrust ring: Material No. 1.4301

Inner pipe seal: graphite Outer pipe hard soldering: silver solder

Installation instruction for split loose flange:

The splitting of the loose flange needs to be installed staggered 90° in reverse order.



8**

128

180

204

120

140

290

347

365

1015698

1015692

1015728

145

M16 x 80

M16 x 85

M16 x 95

Only BRUGG solder Type BRL 8.50.34 may be used!

81

107

102

122

138

165

185

200



1015699

1015693

1015729

50

65

AV-FSR 75/107

AV-FSR 98/134

^{*} Screw length is given for the connector to a welding-neck flange acc. to DIN EN 1092-1. Screws and nuts are not included in the delivery volume.

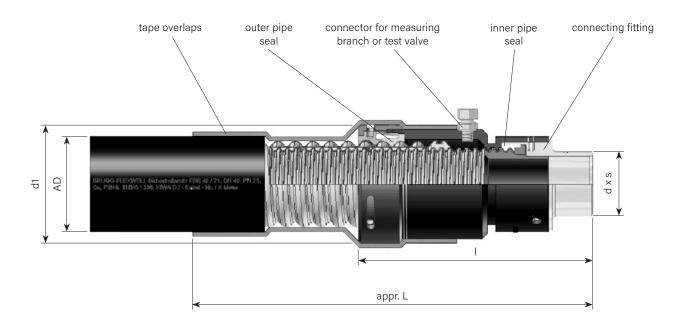
^{**} Welding-neck flange: PN 25 = 8 pieces, PN 10 = 4 pieces (8 boreholes in the split loose flange)

FLEXWELL® Safety Pipe

Connecting fitting GRAPA with welded end

Compression joint/screwed joint

FLEXWELL® Safety Pipe Type FSR 30/48 to FSR 60/83 with compression-type graphite seal inner pipe and screwed outer pipe seal, pressure stage PN 25



Materials:

Medium contact elements: Material No. 1.4404 other elements: Material No. 1.4301

inner pipe seal: graphite

outer pipe seal: moulded elastomer ring



Type ID/OD	DN	OD	d x s	d1	I	appr. L	Article No.
		mm	mm	mm	mm	mm	
AV-FSR 30/48	25	46	33.7 x 2.6	68	157	315	1015634
AV-FSR 39/60	32	57	42.4 x 2.6	78	158	310	1015653
AV-FSR 48/71	40	69	48.3 x 2.6	88	174	335	1015677
AV-FSR 60/83	50	81	60.3 x 2.9	105	191	335	1015703

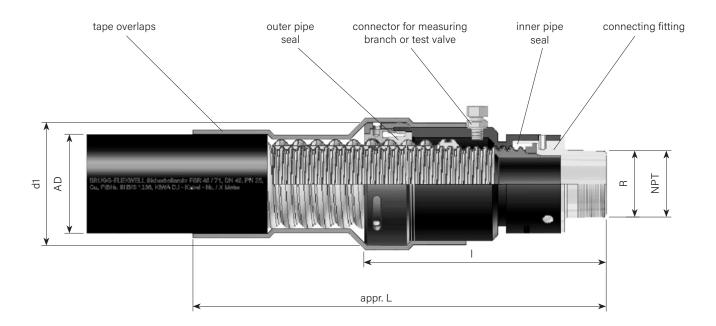


FLEXWELL® Safety Pipe

Connecting GRAPA with external thread

Compression joint/screwed joint

FLEXWELL® Safety Pipe Type FSR 30/48 to FSR 60/83 with compression-type graphite seal inner pipe and screwed outer pipe seal, pressure stage PN 25



Materials:

Medium contact elements: Material No. 1.4404 other elements: Material No. 1.4301

inner pipe seal: graphite

outer pipe seal: moulded elastomer ring



Type ID/OD	DN	OD	Connector	Connector	d1	I	L	Article No.	Article No.
			R-thread	NPT-thread			appr.	R-thread	NPT-thread
		mm			mm	mm	mm		
AV-FSR 30/48	25	46	R 1"	1" - 11.5 NPT	68	157	305	1015638	1015735
AV-FSR 39/60	32	57	R 1 1/4"	1 ¼" - 11.5 NPT	78	158	300	1015657	1015736
AV-FSR 48/71	40	69	R 1 ½"	1 ½" - 11.5 NPT	88	174	320	1015680	1015737
AV-FSR 60/83	50	81	R 2"	2" - 11.5 NPT	105	191	320	1015708	1015738



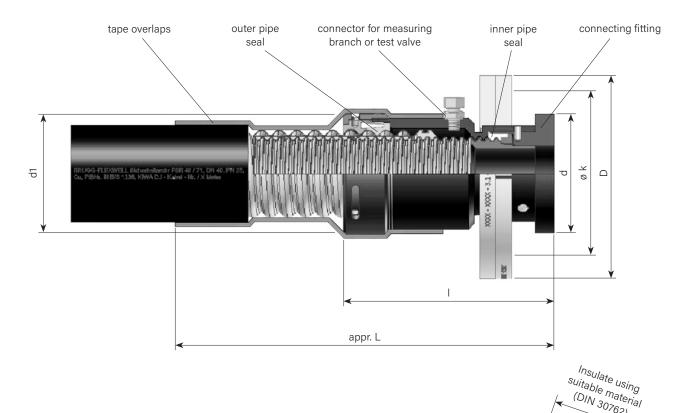
FSR **4.232** Technical details

FLEXWELL® Safety Pipe

Connecting fitting GRAPA with collar and split loose flange

Compression joint/screwed joint

FLEXWELL® Safety Pipe Type FSR 30/48 to FSR 60/83 with compression-type graphite seal inner pipe and screwed outer pipe seal, pressure stage PN 25



Materials:

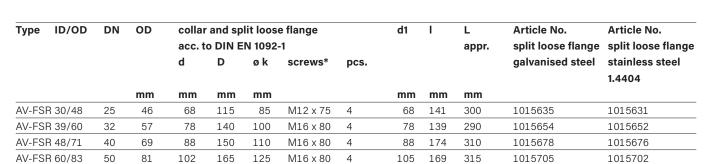
Medium contact elements: Material No. 1.4404 other elements: Material No. 1.4301

inner pipe seal: graphite

outer pipe seal: moulded elastomer ring

Installation instruction for split loose flange:

The splitting of the loose flange needs to be installed staggered 90° in reverse order.



Screw length is given for the connector to a welding-neck flange acc. to DIN EN 1092-1. Screws and nuts are not included in the delivery volume.



(DIN 30762)

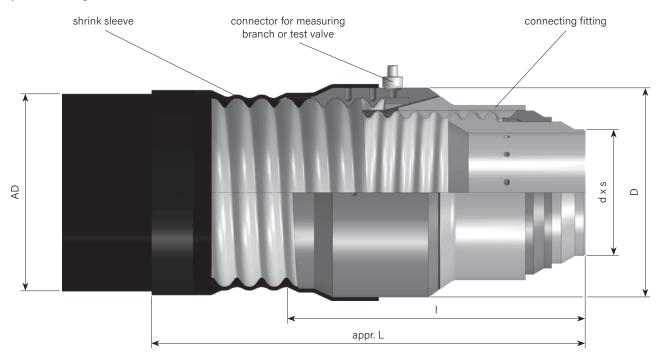
FSR **4.240** Technical details

FLEXWELL® Safety Pipe

Connecting fitting with welded end

Joining method: TIG welding

FLEXWELL® Safety Pipe Type FSR 200/262 pressure stage max. PN 25



Materials:

All components stainless steel

Components in contact with fluid: Material No. 1.4404/1.4571 Other Components:

Material No. 1.4301



Туре	ID/OD	DN	d x s	D	I	L	Article No.
				appr.	appr.		
			mm	mm	mm	mm	
AV-FSF	R 200/262	150	168.3 x 4.5	280	390	600	1066415

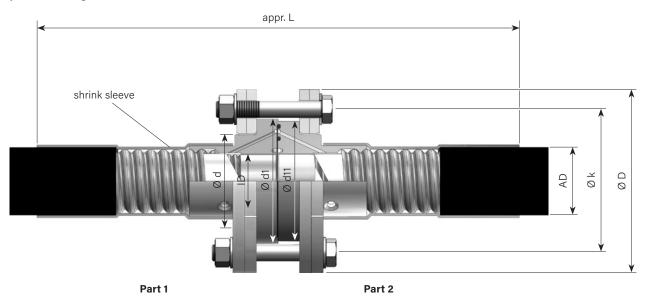


FLEXWELL® Safety Pipe

Monitorable through-connection with flanged connection

Joining method: TIG welding/hard soldering

pressure stage PN 25



monitorable via O-ring seal

Version:

Collar and split flange acc. to DIN EN 1092-1

Material:

Threaded socket made of material no. 1.4404/1.4571

Flange made of material no. 1.4404/1.4571

O-rings: Viton (see Worksheet FSR 4.217)

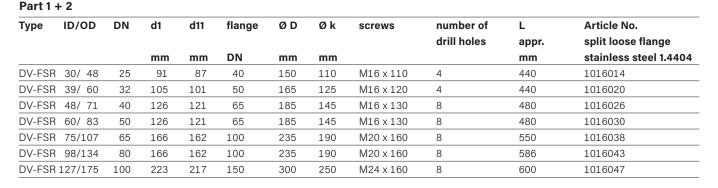
O-rings in other materials according to the substances being transported

can also be used

Installation instruction for split looseflange:

The splitting of the loose flange needs to be installed staggered 90° in reverse order.





Screws and nuts are not included in the delivery volume. Only BRUGG solder Type BRL 8.50.34 may be used!

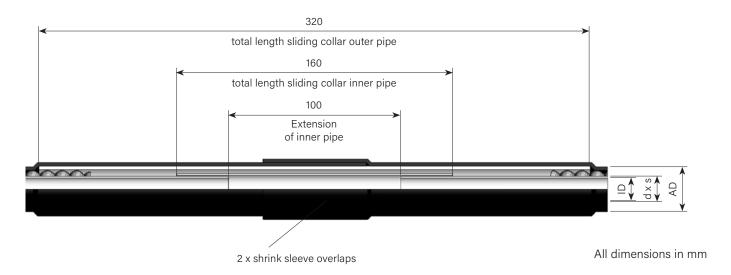


FLEXWELL® Safety Pipe

Integrated through-connection

with smooth-bore inner and outer pipe, joining method: TIG welding/hard soldering

FLEXWELL® Safety Pipe Type FSR 13/25 pressure stage PN 25



Material:

All parts made of stainless austenitic steel Material No. 1.4404/1.4571 inner Material No. 1.4301 outer

Туре	ID/OD	DN	d x s	Article No.
			mm	1.4404/1.4571
DV-FS	R 13/25	12	15 x 1	1015611

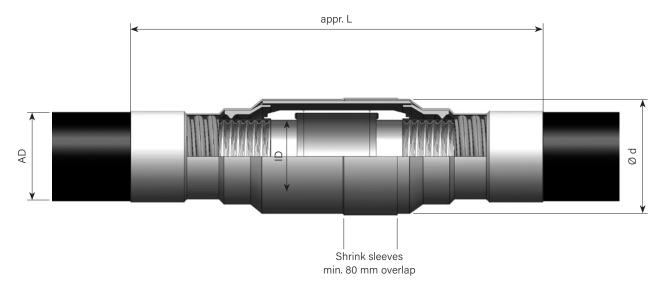


FLEXWELL® Safety Pipe

Integrated through-connection

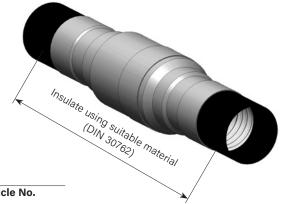
Joining method: TIG welding/hard soldering

Pressure stage PN 25



Material:

All parts made of stainless austenitic steel Material No. 1.4404/1.4571 inner Material No. 1.4301 outer



	20/ 49		mm	appr. mm	1.4404/1.4571
	20/ 49		mm	mm	1 4 4 0 4 /1 4 5 7 1
	20/ 40				1.4404/1.45/1
DV-FSR	30/ 40	25	60.3	550	1015757
DV-FSR	39/ 60	32	76.1	550	1015761
DV-FSR	48/ 71	40	88.9	610	1015765
DV-FSR	60/ 83	50	101.6	610	1015766
DV-FSR	75/107	65	139.7	640	1015770
DV-FSR	98/134	80	168.3	660	1015773
DV-FSR 1	127/175	100	193.7	690	1015774

Longer through-connections available on request. Only BRUGG solder Type BRL 8.50.34 may be used!

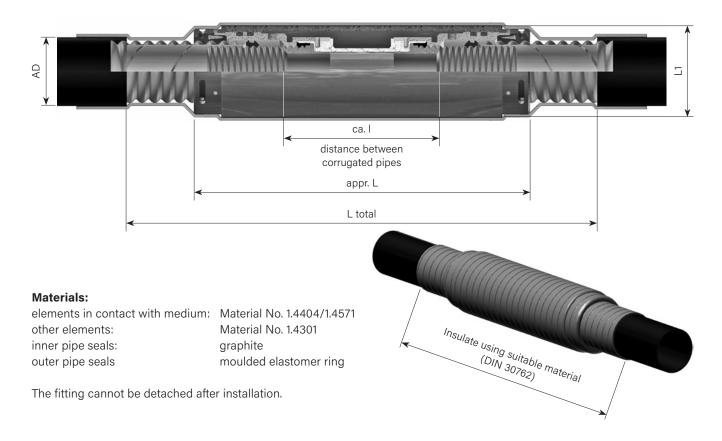


FLEXWELL® Safety Pipe

Integrated through-connection GRAPA

Compression joint/screwed joint

Pressure stage PN 25



Туре	DN	OD	D1	appr. I	appr. L	L total	Article No.
		mm	mm	mm	mm	mm	
DV-FSR 30/48	25	46	76.1	107	307	400	1015628
DV-FSR 39/60	32	57	85.0	107	315	420	1015649
DV-FSR 48/71	40	69	95.0	117	348	460	1015673
DV-FSR 60/83	50	81	114.3	130	373	480	1015700

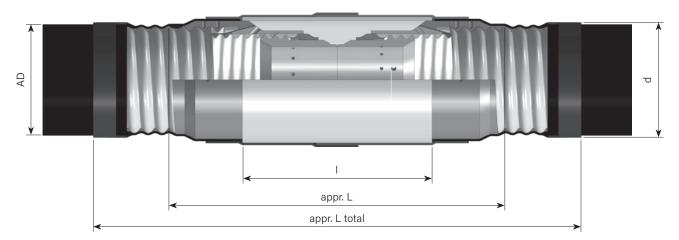
FSR **4.440** Technical details

FLEXWELL® Safety Pipe

Integrated through-connection

Joining method: TIG welding

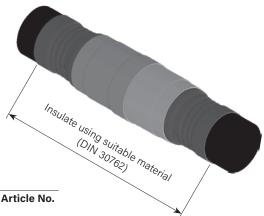
FLEXWELL® Safety Pipe Type FSR 200/262 Pressure stage max. PN 25



Materials:

All components stainless steel Components in contact with fluid: Material No. 1.4404/1.4571 Other Components:

Material No. 1.4301



Type	ID/OD	DN	d	I	L	appr. L	Article No.
			appr.	appr.	total		
			mm	mm	mm	mm	
DV-FSF	R 200/262	150	298	450	780	1200	1066416



FSR **4.441** Technical details

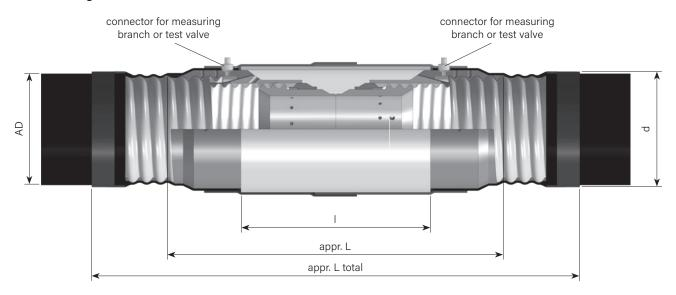
FLEXWELL® Safety Pipe

Integrated through-connection

Joining method: TIG welding

Monitoring space separated, with connector to measuring branch and test valve

FLEXWELL® Safety Pipe Type FSR 200/262 Pressure stage max. PN 25

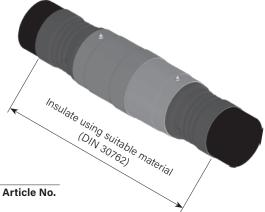


Materials:

All components stainless steel

Components in contact with fluid: Material No. 1.4404/1.4571 Other Components:

Material No. 1,4301



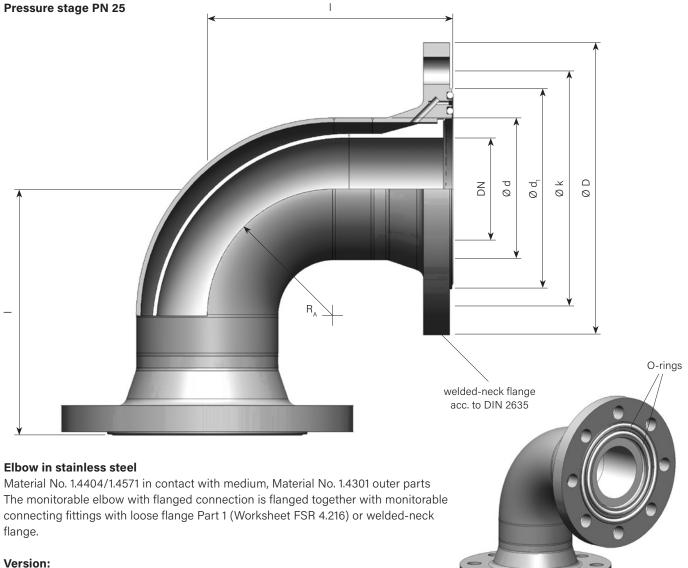
Type	ID/OD	DN	d	I	L	appr. L	Article No.
			appr.	appr.	total		
			mm	mm	mm	mm	
DV-FSI	R 200/262	150	298	450	780	1200	1066418

FSR **4.410** Technical details

FLEXWELL® Safety Pipe

Monitorable elbow with flanged connection

with monitorable sealing surface, complete assembly



Complete component asembly, welded and tested

O-ring seals: Viton (see Worksheet FSR 4.217)

O-rings in other materials according to the substances being transported can also be used.

Туре	DN	I	RA	Ød	Ø d1	flange	Ø D	Øk	Screws	Number of	Article No.
						DN			for steel	screws	
		mm	mm	mm	mm		mm	mm			
Bogen FSR 30/ 48	25	131	43	48.3	87	40	150	110	M16 x 80	4	1015858
Bogen FSR 39/ 60	32	140	55	60.3	101	50	165	125	M16 x 90	4	1015860
Bogen FSR 48/ 71	40	139	70	76.1	121	65	185	145	M16 x 90	8	1015862
Bogen FSR 60/ 83	50										
Bogen FSR 75/107	65	197	105	114.3	161	100	235	190	M20 x 100	8	1015866
Bogen FSR 98/134	80										
Bogen FSR 127/175	100	265	155	168.3	217	150	300	250	M24 x 110	8	1015869

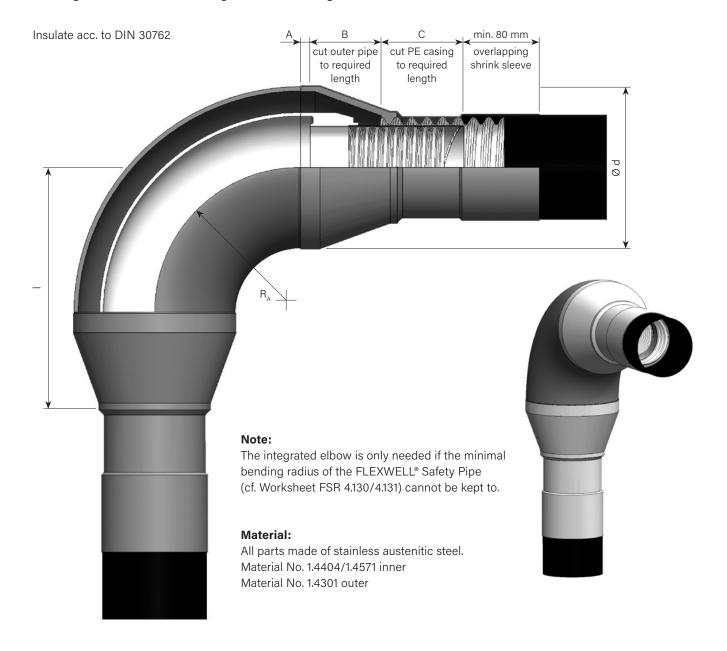
Screws and nuts are not included in the delivery volume.



FLEXWELL® Safety Pipe

Integrated elbow

Joining method: TIG welding/hard soldering



Туре	DN	Ød	I	RA	Α	В	С	Article No.
		mm	mm		mm	mm	mm	
Bogen FSR 30/ 48	25	60.3	ca. 145	55	5	60	80	1015859
Bogen FSR 39/ 60	32	76.1	ca. 165	70	5	60	80	1015861
Bogen FSR 48/ 71	40	114.3	ca. 182	102	10	51	100	1015863
Bogen FSR 60/ 83	50	114.3	ca. 210	105	10	58	100	1015864
Bogen FSR 75/107	65	168.3	ca. 252	152	10	58	100	1015865
Bogen FSR 98/134	80	168.3	ca. 237	152	10	60	120	1015868
Bogen FSR 127/175	100	219.1	ca. 410	203	15	90	160	1015870



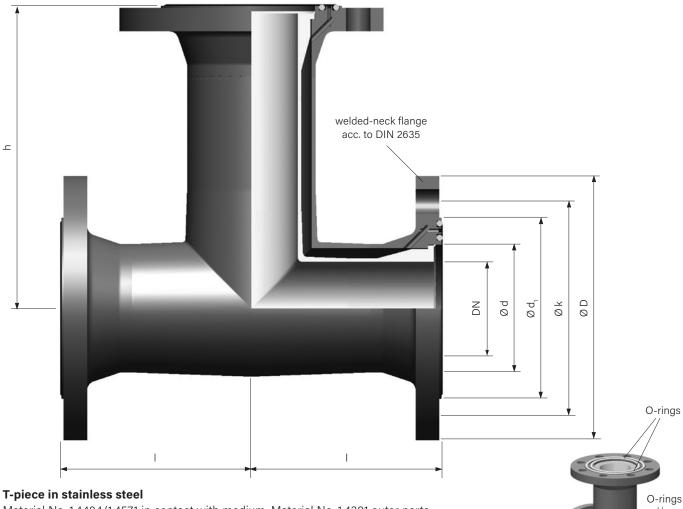
FSR **4.420** Technical details

FLEXWELL® Safety Pipe

Monitorable T-piece with flanged connection

with monitorable sealing surface, complete assembly

Pressure stage PN 25



Material No. 1.4404/1.4571 in contact with medium, Material No. 1.4301 outer parts The monitorable T-piece with flanged connection is flanged together with monitorable connecting fittings with loose flange Part 1 (Worksheet FSR 4.216) or welded-neck flange.

Complete component asembly, welded and tested O-ring seals: Viton (see Worksheet FSR 4.217)

O-rings in other materials according to the substances being transported can also be used.

Туре	DN	I	h	Ø d	Ø d1	Flange DN	Ø D	Øk	Screws for steel	Number of screws	Article No.
		mm	mm	mm	mm		mm	mm			
T-Stück FSR 30/ 48	3 25	101	151	48.3	87	40	150	110	M16 x 80	4	1015871
T-Stück FSR 39/ 60	32	111	161	60.3	101	50	165	125	M16 x 90	4	1015873
T-Stück FSR 48/ 71	. 40	127	177	76.1	121	65	185	145	M16 x 90	8	1015875
T-Stück FSR 60/ 83	3 50										
T-Stück FSR 75/107	' 65	169	269	114.3	161	100	235	190	M20 x 100	8	1015879
T-Stück FSR 98/134	80										
T-Stück FSR 127/17	100	217	317	168.3	217	150	300	250	M24 x 110	8	1015881

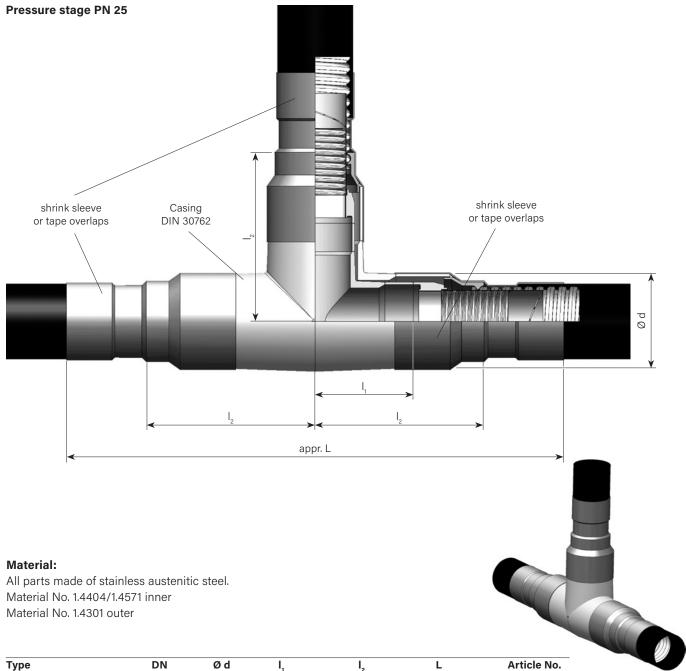
Screws and nuts are not included in the delivery volume.



FLEXWELL® Safety Pipe

Integrated T-piece

Joining method: TIG welding/hard soldering



Туре	DN	Ød	l ₁	l ₂	L	Article No.
					ca.	1.4404
		mm	mm	mm	mm	
T-Stück FSR 30/ 48	25	60.3	appr. 87	appr. 174	624	1015872
T-Stück FSR 39/ 60	32	76.1	appr. 94	appr. 188	638	1015874
T-Stück FSR 48/ 71	40	88.9	appr. 104	appr. 201	668	1015876
T-Stück FSR 60/ 83	50	114.3	appr. 131	appr. 233	772	1015877
T-Stück FSR 75/107	65	139.7	appr. 145	appr. 263	820	1015878
T-Stück FSR 98/134	80	168.3	appr. 174	appr. 300	922	1015880
T-Stück FSR 127/175	100	219.1	appr. 248	appr. 383	1086	1015882



A BRUGG GROUP COMPANY

